Intersection Vehicle Traffic Count Data



Major Road: BLENKINSOP RD

Minor Road: JUDGE PL

Municipality: District of Saanich

File Name: Blenkinsop Rd and Judge Pl - March 2024

 Location #:
 TIN000669

 Count ID:
 2024005

 Date:
 March 5, 2024

Day-of-week: Tuesday

Intersection Type: 4-leg Signalized: No

Weather: Partly Cloudy, 5°

Vehicle Classification: Car, Trucks, Pedestrian, Bikes

Time of Day	Start	End	Duration
AM	7:30	9:30	2:00
MD	1	ı	-
PM	14:00	18:00	4:00
Total	7:30	18:00	6:00

Notes

Comments

Tue Mar 5, 2024 Full Length (7:30 AM-9:30 AM, 2 PM-6 PM) All Classes (Motorcycles, Lights, Single-Unit Trucks, Articulated Trucks, Buses, Pedestrians, Bicycles on Road, Bicycles on Crosswalk)

All Movements

ID: 1165129, Location: 48.462022, -123.35013, Site

Code: TIN000669



McElhanney

Provided by: McElhanney Kamloops 970 McMaster Way, 310, Kamloops, BC, V2C 6K2, CA

Leg	Judge F	Pl				Mul	lti-Use I	Pathway				Blenkii	nsop R	d				Blen	kinsop	Rd				
Direction	Eastbou	ınd				Wes	stbound					Northbound						Soutl	nbound	i				
Time	L	T	R	U	App Ped	k L	T	RU	J.	App	Ped*	L	T	R	U	App I	ed*	L	T	R	U A	App 1	Ped*	Int
2024-03-05 7:30AM	0	1	4	0	5	2 0	0	0 (0	0	1	0	42	0	0	42	5	0	105	0	0 1	105	2	152
7:45AM	2	0	1	0	3 (0	0	0 (0	0	3	3	84	0	0	87	2	0	111	3	0 1	114	0	204
Hourly Total	2	1	5	0	8 :	2 0	0	0 (0	0	4	3	126	0	0	129	7	0	216	3	0 2	219	2	356
8:00AM	4	0	2	0	6	0	0	0 (0	0	0	0	91	0	0	91	5	0	120	0	0 1	120	0	217
8:15AM	1	1	5	0	7	0	0	0 (0	0	1	3	125	0	0	128	6	0	141	0	0 1	l 4 1	2	276
8:30AM	6	0	5	0	11	0	0	0 (0	0	1	1	113	0	0	114	3	0	172	1	0 1	173	2	298
8:45AM	5	0	2	0	7	0	0	0 (0	0	1	2	86	0	0	88	3	0	164	2	0 1	166	3	261
Hourly Total	16	1	14	0	31	0	0	0 (0	0	3	6	415	0	0	421	17	0	597	3	0	500	7	1052
9:00AM	1	0	0	0	1 (0	0	0 (0	0	0	1	94	0	0	95	2	0	111	2	0 1	113	0	209
9:15AM	2	0	2	0	4	0	0	0 (0	0	1	1	65	0	0	66	0	0	96	2	0	98	0	168
Hourly Total	3	0	2	0	5 (0	0	0 (0	0	1	2	159	0	0	161	2	0	207	4	0 2	211	0	377
2:00PM	0	0	3	0	3	0	0	0 (0	0	2	0	107	0	0	107	2	0	97	0	0	97	0	207
2:15PM	2	1	0	0		0	0	0 (0	0	1	3	115	0	0	118	2	0	109	1	0 1	110	0	231
2:30PM	5	0	0	0		0	0	0 (0	0	1	96	0	0	97	3	0	110			115	0	217
2:45PM	0	3	1	0		0	0	0 (0	1	1	129	0	0	130	4	0	137			139	0	273
Hourly Total	7	4	4	0		0	0		0	0	4	5	447	0	0	452	11	0	453			161	0	928
3:00PM	1	0	1	0		0	1		0	1	3	4	128	0	0	132	5	0	145			149	0	284
3:15PM	0	0	1	0		3 0	0		0	0	2	1	127	0	0	128	8	0	115			120	4	249
3:30PM	5	0	1	0	6	+	0		0	0	1	0	128	0	0	128	2	0	156			160	0	294
3:45PM	2	0	2	0		0 0	0	0 (0	2	5	124	0	0	129	3	0	126			127	0	260
Hourly Total	8	0	5	0		1 0	1	0 (1	8	10	507	0	0	517	18	0	542			556	4	1087
4:00PM	2	0	3	0		0	0		0	1	0	2	123	0	0	125	2	0	110			110	0	241
4:15PM	0	0	2	0		0 0	2		0	2	2	4	148	0	0	152	12	0	120			123	1	279
-	-	0	2	0		0	0		0	0	2	1				139	5	0				131	2	273
4:30PM	2	0	2	0		2 0	0	0 (0	5	8	138 172	0	0	180	7	_	129 116			131	6	302
4:45PM						_	2				9							0					_	1095
Hourly Total	5	0	9	0		2 0			0	3	_	15	581	0	0	596	26	0	475			182	9	
5:00PM	3	0	2	0		0 (0		0	0	1	1	146	0	0	147	1	0	125			128	0	280
5:15PM	0	1	2	0		0 (0	0 (0	1	3	107	0	0	110	1	0	112			114	1	227
5:30PM	2	1	0	0		0 (0		0	0	3	2	118	0	0	120	2	0	101			104	2	227
5:45PM	2	0	1	0		0	0	0		0	6	2	111	0	0	113	3	0	87		0	90	2	206
Hourly Total	7	2	5	0	14	0	0	0 (U	0	11	8	482	0	0	490	7	0	425	11	0 4	136	5	940
Total	48	8	44	0	100	3 0	3	1 (4	40	49	2717	0	0	2766	88		2915			965	27	5835
% Approach	48.0%	8.0%	44.0%	0%	-	- 0%	75.0%	25.0% 0%		-	-		98.2%			-	-	0% 9	8.3%	1.7% 0	%	-	-	-
% Total	0.8%	0.1%	0.8%	0%	1.7%	- 0%	0.1%	0% 0%	6 0	.1%	-	0.8%	46.6%	0% ()% 4	47.4%	-	0% 5	0.0%	0.9% 0	% 50.8	8%	-	-
Motorcycles	0	0	0	0	0	- 0	0	0 (0	0	-	0	4	0	0	4	-	0	10	0	0	10	-	14
% Motorcycles	0%	0%	0%	0%	0%	- 0%	0%	0% 0%	6	0%	-	0%	0.1%	0% ()%	0.1%	-	0%	0.3%	0% 0	% 0. :	3%	-	0.2%
Lights	48	0	43	0	91	- 0	0	1 (0	1	-	49	2662	0	0	2711	-	0	2866	50	0 29	916	-	5719
% Lights	100%	0%	97.7%	0% 9	91.0%	- 0%	0%	100% 0%	6 25	.0%	-	100% 9	98.0%	0% ()% 9	98.0%	-	0% 9	8.3%	100% 0	% 98. :	3%	- !	98.0%
Single-Unit Trucks	0	0	0	0	0	- 0	0	0 (0	0	-	0	20	0	0	20	-	0	10	0	0	10	-	30
% Single-Unit Trucks	0%	0%	0%	0%	0%	- 0%	0%	0% 0%	6	0%	-	0%	0.7%	0% ()%	0.7%	-	0%	0.3%	0% 0	% 0. .	3%	-	0.5%
Articulated Trucks	0	0	0	0	0	- 0	0	0 (0	0	-	0	4	0	0	4	-	0	3	0	0	3	-	7
% Articulated Trucks	0%	0%	0%	0%	0%	- 0%	0%	0% 0%	6	0%	-	0%	0.1%	0% ()%	0.1%	-	0%	0.1%	0% 0	% 0.	1%	-	0.1%
Buses	0	0	0	0	0	- 0	0	0 (0	0	-	0	20	0	0	20	-	0	22	0	0	22		42
% Buses	0%	0%	0%	0%	0%	- 0%	0%	0% 0%	6	0%	-	0%	0.7%	0% ()%	0.7%	-	0%	0.8%	0% 0	% 0.	7%	-	0.7%
Bicycles on Road	0	8	1	0	9	- 0	3	0 (0	3	-	0	7	0	0	7	-	0	4	0	0	4	-	23
% Bicycles on Road	0%	100%	2.3%	0%	9.0%	- 0%	100%	0% 0%	6 75	.0%	-	0%	0.3%	0% ()%	0.3%	-	0%	0.1%	0% 0	% 0.	1%	-	0.4%
Pedestrians	-	-	-	-	- 8	3 -	-	-	-	-	39	-	-	-	-	-	86	-	-	-	-	-	27	
% Pedestrians	-	-	-	-	- 100%	ó -	-	-	-	- 9	97.5%	-	-	-	-	- 97	.7%	-	-	-	-	- 1	00%	-
Bicycles on Crosswalk	-	-	-	-	- () -	-	-	-	-	1	-	-	-	-	-	2	-	-	-	-	-	0	
% Bicycles on Crosswalk	-	-	-	-	- 0%	ó -	-	-	-	-	2.5%	-	-	-	-	- 2	.3%	-	-	-	-	-	0%	-
*Dodoctrians and Ric				- 11																				

^{*}Pedestrians and Bicycles on Crosswalk. L: Left, R: Right, T: Thru, U: U-Turn

Tue Mar 5, 2024 Full Length (7:30 AM-9:30 AM, 2 PM-6 PM) All Classes (Motorcycles, Lights, Single-Unit

Trucks, Articulated Trucks, Buses, Pedestrians, Bicycles on Road, Bicycles on Crosswalk) All Movements

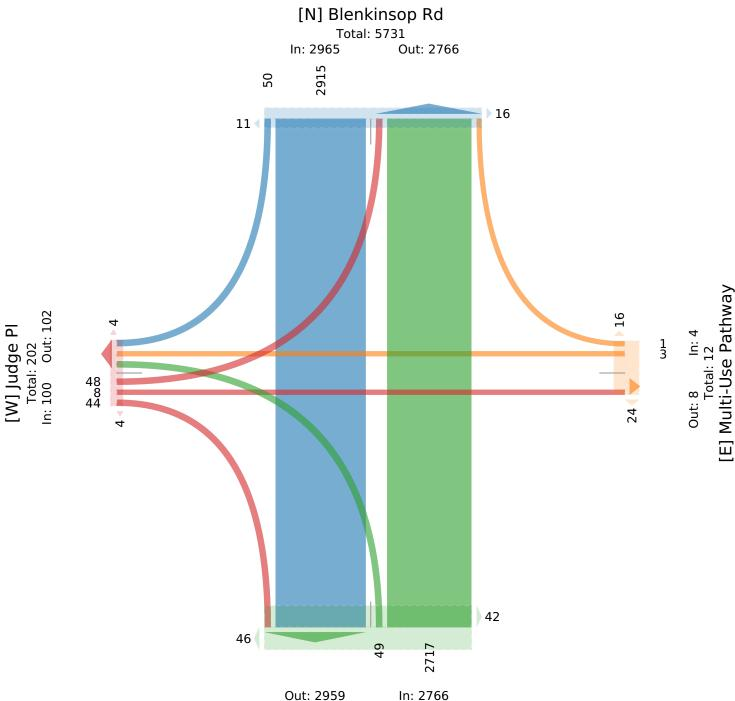
ID: 1165129, Location: 48.462022, -123.35013, Site

Code: TIN000669



McElhanney

Provided by: McElhanney Kamloops 970 McMaster Way, 310, Kamloops, BC, V2C 6K2, CA



Out: 2959

Total: 5725 [S] Blenkinsop Rd

Tue Mar 5, 2024 AM Peak (8 AM - 9 AM) All Classes (Motorcycles, Lights, Single-Unit Trucks, Articulated Trucks, Buses, Pedestrians, Bicycles on Road, Bicycles on Crosswalk) All Movements

ID: 1165129, Location: 48.462022, -123.35013,

Site Code: TIN000669



McElhanney

Provided by: McElhanney Kamloops 970 McMaster Way, 310, Kamloops, BC, V2C 6K2, CA

Leg	Judge P	Pl					Mul	ti-U	se Pa	athw	ay		Blenki	nsop Ro	l				Blei	nkinsop	Rd				
Direction	Eastbou	ınd					Wes	tbou	ınd				Northb	ound					Sou	thboun	d				
Time	L	T	R	U	Арр І	ed*	L	Т	R	U A	App	Ped*	L	T	R	U	App	Ped*	L	T	R	U	App	Ped*	Int
2024-03-05 8:00AM	4	0	2	0	6	0	0	0	0	0	0	0	0	91	0	0	91	5	0	120	0	0	120	0	217
8:15AM	1	1	5	0	7	0	0	0	0	0	0	1	3	125	0	0	128	6	0	141	0	0	141	2	276
8:30AM	6	0	5	0	11	0	0	0	0	0	0	1	1	113	0	0	114	3	0	172	1	0	173	2	298
8:45AM	5	0	2	0	7	0	0	0	0	0	0	1	2	86	0	0	88	3	0	164	2	0	166	3	261
Total	16	1	14	0	31	0	0	0	0	0	0	3	6	415	0	0	421	17	0	597	3	0	600	7	1052
% Approach	51.6%	3.2%	45.2% ()%	-	-	0%	0% (0% ()%	-	-	1.4%	98.6%	0% (0%	-	-	0%	99.5%	0.5%	0%	-	-	-
% Total	1.5%	0.1%	1.3% ()%	2.9%	-	0%	0% (0% ()%	0%	-	0.6%	39.4%	0% (0% 4	40.0%	-	0%	56.7%	0.3%	0%	57.0%	-	-
PHF	0.667	-	0.700	-	0.682	-	-	-	-	-	-	-	0.500	0.826	-	-	0.818	-	-	0.868	0.375	-	0.867	-	0.883
Motorcycles	0	0	0	0	0	-	0	0	0	0	0	-	0	1	0	0	1	-	0	0	0	0	0	-	1
% Motorcycles	0%	0%	0% ()%	0%	-	0%	0% (0% ()%	-	-	0%	0.2%	0% (0%	0.2%	-	0%	0%	0%	0%	0%	-	0.1%
Lights	16	0	14	0	30	-	0	0	0	0	0	-	6	401	0	0	407	-	0	586	3	0	589	-	1026
% Lights	100%	0%	100% ()% 9	96.8%	-	0%	0% (0% ()%	-	-	100%	96.6%	0% (0% 9	96.7%	-	0%	98.2%	100%	0%	98.2%	-	97.5%
Single-Unit Trucks	0	0	0	0	0	-	0	0	0	0	0	-	0	3	0	0	3	-	0	5	0	0	5	-	8
% Single-Unit Trucks	0%	0%	0% ()%	0%	-	0%	0% (0% ()%	-	-	0%	0.7%	0% (0%	0.7%	-	0%	0.8%	0%	0%	0.8%	-	0.8%
Articulated Trucks	0	0	0	0	0	-	0	0	0	0	0	-	0	2	0	0	2	-	0	1	0	0	1	-	3
% Articulated Trucks	0%	0%	0% ()%	0%	-	0%	0% (0% ()%	-	-	0%	0.5%	0% (0%	0.5%	-	0%	0.2%	0%	0%	0.2%	-	0.3%
Buses	0	0	0	0	0	-	0	0	0	0	0	-	0	6	0	0	6	-	0	5	0	0	5	-	11
% Buses	0%	0%	0% ()%	0%	-	0%	0% (0% ()%	-	-	0%	1.4%	0% (0%	1.4%	-	0%	0.8%	0%	0%	0.8%	-	1.0%
Bicycles on Road	0	1	0	0	1	-	0	0	0	0	0	-	0	2	0	0	2	-	0	0	0	0	0	-	3
% Bicycles on Road	0%	100%	0% ()%	3.2%	-	0%	0% (0% ()%	-	-	0%	0.5%	0% (0%	0.5%	-	0%	0%	0%	0%	0%	-	0.3%
Pedestrians	-	-	-	-	-	0	-	-	-	-	-	3	-	-	-	-	-	16	-	-	-	-	-	7	
% Pedestrians	-	-	-	-	-	-	-	-	-	-	-	100%	-	-	-	-	-	94.1%	-	-	-	-	-	100%	-
Bicycles on Crosswalk	-	-	-	-	-	0	-	-	-	-	-	0	-	-	-	-	-	1	-	-	-	-	-	0	
% Bicycles on Crosswalk	-	-	-	-	-	-	-	-	-	-	-	0%	-	-	-	-	-	5.9%	-	-	-	-	-	0%	-

^{*}Pedestrians and Bicycles on Crosswalk. L: Left, R: Right, T: Thru, U: U-Turn

Tue Mar 5, 2024
AM Peak (8 AM - 9 AM)
All Classes (Motorcycles, Lights, Single-Unit
Trucks, Articulated Trucks, Buses, Pedestrians,
Bicycles on Road, Bicycles on Crosswalk)
All Movements

ID: 1165129, Location: 48.462022, -123.35013, Site

Code: TIN000669

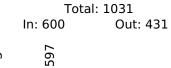
[W] Judge PI Total: 40 In: 31 Out: 9

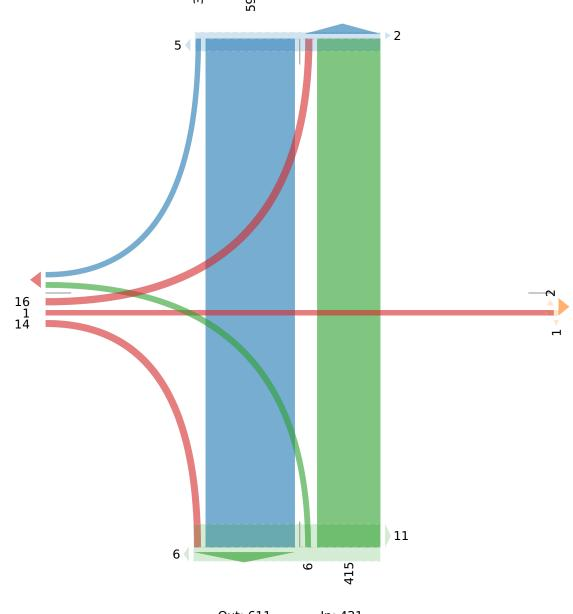


McElhanney

Provided by: McElhanney Kamloops 970 McMaster Way, 310, Kamloops, BC, V2C 6K2, CA

[N] Blenkinsop Rd





[E] Multi-Use Pathway

Out: 611 In: 421 Total: 1032 [S] Blenkinsop Rd

Tue Mar 5, 2024 PM Peak (4:15 PM - 5:15 PM) - Overall Peak Hour All Classes (Motorcycles, Lights, Single-Unit Trucks, Articulated Trucks, Buses, Pedestrians, Bicycles on Road, Bicycles on Crosswalk) All Movements

r

McElhanney

Provided by: McElhanney Kamloops 970 McMaster Way, 310, Kamloops, BC, V2C 6K2, CA

ID: 1165129, Location: 48.462022, -123.35013,

Site Code: TIN000669

Leg	Judge P	l					Mul	ti-Use	Path	ıway	7		Blenki	nsop R	d				Bler	ıkinsop	Rd				
Direction	Eastbou	nd					Wes	tbound	l				Northb	ound					Sout	thbound	d				
Time	L	Т	R	U	App	Ped*	L	T	R	U	App	Ped*	L	T	R	U	App	Ped*	L	T	R	U	App	Ped*	Int
2024-03-05 4:15PM	0	0	2	0	2	0	0	2	0	0	2	2	4	148	0	0	152	12	0	120	3	0	123	1	279
4:30PM	1	0	2	0	3	0	0	0	0	0	0	2	1	138	0	0	139	5	0	129	2	0	131	2	273
4:45PM	2	0	2	0	4	2	0	0	0	0	0	5	8	172	0	0	180	7	0	116	2	0	118	6	302
5:00PM	3	0	2	0	5	0	0	0	0	0	0	1	1	146	0	0	147	1	0	125	3	0	128	0	280
Total	6	0	8	0	14	2	0	2	0	0	2	10	14	604	0	0	618	25	0	490	10	0	500	9	1134
% Approach	42.9% ()% 5	57.1% ()%	-	-	0%	100% ()% ()%	-	-	2.3%	97.7%	0%	0%	-	-	0%	98.0%	2.0%	0%	-	-	-
% Total	0.5% 0)%	0.7% (0%	1.2%	-	0%	0.2%)% ()%	0.2%	-	1.2%	53.3%	0%	0% !	54.5%	-	0%	43.2%	0.9%	0% 4	44.1%	-	-
PHF	0.500	-	0.875	-	0.650	-	-	-	-	-	-	-	0.438	0.876	-	-	0.857	-	-	0.953	0.833	-	0.958	-	0.934
Motorcycles	0	0	0	0	0	-	0	0	0	0	0	-	0	0	0	0	0	-	0	2	0	0	2	-	2
% Motorcycles	0% 0)%	0% (0%	0%	-	0%	0% ()%()%	0%	-	0%	0%	0%	0%	0%	-	0%	0.4%	0%	0%	0.4%	-	0.2%
Lights	6	0	7	0	13	-	0	0	0	0	0	-	14	598	0	0	612	-	0	485	10	0	495	-	1120
% Lights	100% 0)% 8	37.5% ()% !	92.9%	-	0%	0% ()%()%	0%	-	100%	99.0%	0%	0% 9	99.0%	-	0%	99.0%	100%	0% 9	99.0%	-	98.8%
Single-Unit Trucks	0	0	0	0	0	-	0	0	0	0	0	-	0	2	0	0	2	-	0	0	0	0	0	-	2
% Single-Unit Trucks	0% 0)%	0% (0%	0%	-	0%	0% ()%()%	0%	-	0%	0.3%	0%	0%	0.3%	-	0%	0%	0%	0%	0%	-	0.2%
Articulated Trucks	0	0	0	0	0	-	0	0	0	0	0	-	0	1	0	0	1	-	0	0	0	0	0	-	1
% Articulated Trucks	0% 0)%	0% ()%	0%	-	0%	0% ()%()%	0%	-	0%	0.2%	0%	0%	0.2%	-	0%	0%	0%	0%	0%	-	0.1%
Buses	0	0	0	0	0	-	0	0	0	0	0	-	0	2	0	0	2	-	0	1	0	0	1	-	3
% Buses	0% 0)%	0% (0%	0%	-	0%	0% ()%()%	0%	-	0%	0.3%	0%	0%	0.3%	-	0%	0.2%	0%	0%	0.2%	-	0.3%
Bicycles on Road	0	0	1	0	1	-	0	2	0	0	2	-	0	1	0	0	1	-	0	2	0	0	2	-	6
% Bicycles on Road	0% 0)% 1	2.5% ()%	7.1%	-	0%	100% ()%(0% 1	100%	-	0%	0.2%	0%	0%	0.2%	-	0%	0.4%	0%	0%	0.4%	-	0.5%
Pedestrians	-	-	-	-	-	2	-	-	-	-	-	10	-	-	-	-	-	25	-	-	-	-	-	9	
% Pedestrians	-	-	-	-	- 1	100%	-	-	-	-	- 1	100%	-	-	-	-	-	100%	-	-	-	-	-	100%	-
Bicycles on Crosswalk	-	-	-	-	-	0	-	-	-	-	-	0	-	-	-	-	-	0	-	-	-	-	-	0	
% Bicycles on Crosswalk	-	-	-	-	-	0%	-	-	-	-	-	0%	-	-	-	-	-	0%	-	-	-	-	-	0%	-

^{*}Pedestrians and Bicycles on Crosswalk. L: Left, R: Right, T: Thru, U: U-Turn

Tue Mar 5, 2024 PM Peak (4:15 PM - 5:15 PM) - Overall Peak Hour All Classes (Motorcycles, Lights, Single-Unit Trucks, Articulated Trucks, Buses, Pedestrians, Bicycles on Road, Bicycles on Crosswalk) All Movements

ID: 1165129, Location: 48.462022, -123.35013, Site

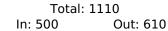
Code: TIN000669

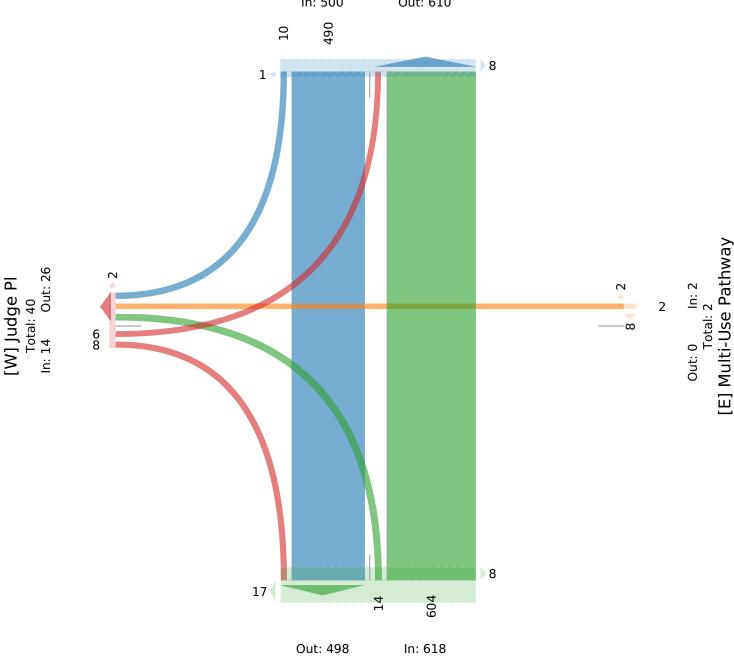


McElhanney

Provided by: McElhanney Kamloops 970 McMaster Way, 310, Kamloops, BC, V2C 6K2, CA

[N] Blenkinsop Rd





Out: 498 In: 618
Total: 1116
[S] Blenkinsop Rd